# **Product datasheet**

Specification





Complete illuminated push button, Easy Harmony XA2, plastic, flush, white, 22mm, spring return, 24V AC DC, 1NO

XA2EW31B1

### Main

Range of product	Easy Harmony XA2	
product or component type	Complete illuminated push-button	
Device short name	XA2	
Bezel material	Plastic	
Mounting diameter	22.5 mm	

### **Complementary**

1	
TC	
Any position	
>= 30 x 40 mm (panel) - thickness: 15 mm	
Fixing nut recommended torque: 2.2 N.m (Us +/- 10 %)	
Round	
spring return	
White flush	
1 NO	
Slow-break	
1500000 cycles	
Screw clamp terminals, clamping capacity: 2 x 1.5 mm <sup>2</sup> Screw clamp terminals, clamping capacity: 1 x 2.5 mm <sup>2</sup> Faston terminals, connection size: 6.3 mm Screw clamp terminals, clamping capacity: 1 x 0.5 mm <sup>2</sup>	
0.8 N.m	
10 A gL fuse conforming to IEC 60269-1	
10 A	
600 V conforming to IEC 60947-4-1	
6 kV conforming to IEC 60947-1	
0.27 A at 250 V, DC-13, Q600 3 A at 240 V, AC-15, A600	
durability  500000 cycles, DC-13, 0.2 A at 110 V, operating rate <60 cyc/mn, load factor: 0.5 conforming to IEC 60947-5-4  500000 cycles, DC-13, 3 A at 230 V, operating rate <60 cyc/mn, load factor: 0.5 conforming to IEC 60947-5-4	
•	

Light source	LED
Bulb base	BA 9s
[Us] rated supply voltage	24 V AC/DC 50/60 Hz
Supply voltage limits	1926 V AC/DC
Current consumption	< 20 mA
Service life	10000 h
Width	30 mm
Height	42 mm
Depth	74.5 mm
net weight	0.056 kg
Cap/operator or lens colour	White
Type of operator	Spring return
[Us] rated supply voltage	24 V

## **Environment**

Ambient air temperature for storage	-4070 °C			
Ambient air temperature for operation	-2555 °C			
Overvoltage category	Class I conforming to IEC 536			
IP degree of protection	IP65			
IK degree of protection	IK03 conforming to IEC 60529			
Standards	GB 14048.1			
	IEC 60947-1			
	GB 14048.5			
	IEC 60947-5-1			
Product certifications	CE			
	CCC			
Vibration resistance	10 gn (f= 40500 Hz) conforming to IEC 60068-2-6			
Shock resistance	70 gn (duration = 11 ms) for half sine wave acceleration conforming to IEC 60068-2-27			

# **Packing Units**

Unit Type of Package 1	PCE
Number of Units in Package 1	1
Package 1 Height	4 cm
Package 1 Width	11 cm
Package 1 Length	16 cm
Package 1 Weight	60 g
Unit Type of Package 2	S02
Number of Units in Package 2	70
Package 2 Height	15 cm
Package 2 Width	30 cm
Package 2 Length	40 cm
Package 2 Weight	4.3 kg

Unit Type of Package 3	P06
Number of Units in Package 3	1120
Package 3 Height	75 cm
Package 3 Width	60 cm
Package 3 Length	80 cm
Package 3 Weight	73.8 kg

# Sustainability Screen Premium

**Green Premium<sup>TM</sup> label** is Schneider Electric's commitment to delivering products with best-inclass environmental performance. Green Premium promises compliance with the latest regulations, transparency on environmental impacts, as well as circular and low-CO<sub>2</sub> products.

**Guide to assessing product sustainability** is a white paper that clarifies global eco-label standards and how to interpret environmental declarations.

Learn more about Green Premium >

Guide to assess a product's sustainability >





Transparency RoHS/REACh

### Well-being performance

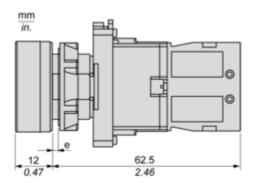
	Reach Free Of Svhc	
<b>⊘</b>	Mercury Free	
<b>②</b>	Rohs Exemption Information	Yes

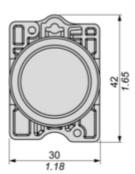
#### **Certifications & Standards**

Reach Regulation	REACh Declaration
Eu Rohs Directive	Pro-active compliance (Product out of EU RoHS legal scope) EU RoHS Declaration
China Rohs Regulation	China RoHS declaration
<b>Environmental Disclosure</b>	Product Environmental Profile
Weee	The product must be disposed on European Union markets following specific waste collection and never end up in rubbish bins
Circularity Profile	End of Life Information

### **Dimensions Drawings**

#### **Dimensions**





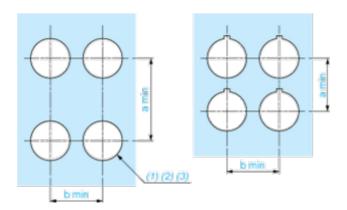
(e) Clamping thickness: 1 to 6 mm / 0.04 to 0.24 in.

#### **XA2EW31B1**

#### Mounting and Clearance

Panel Cut-out for Pushbuttons, Switches and Pilot Lights (Finished Holes, Ready for Installation)

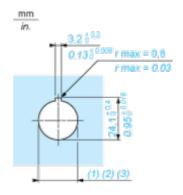
#### **Connection by Screw Clamp Terminals**



- (1) Diameter on finished panel or support
- (2) For selector switches and Emergency stop buttons, use of an anti-rotation plate type ZB5AZ902 is recommended.
- (3) Ø22.5 mm recommended (Ø22.3  $_0^{+0.4}$ ) / Ø0.89 in. recommended (Ø0.88 in.  $_0^{+0.016}$ )

Connections	a in mm	a in in.	b in mm	b in in.
By screw clamp terminals connector	40	1.57	30	1.18
By Faston connectors	45	1.77	32	1.26

#### **Detail of Lug Recess**



- (1) Diameter on finished panel or support
- (2) For selector switches and Emergency stop buttons, use of an anti-rotation plate type ZB5AZ902 is recommended.
- (3) Ø22.5 mm recommended (Ø22.3  $_0^{+0.4}$ ) / Ø0.89 in. recommended (Ø0.88 in.  $_0^{+0.016}$ )